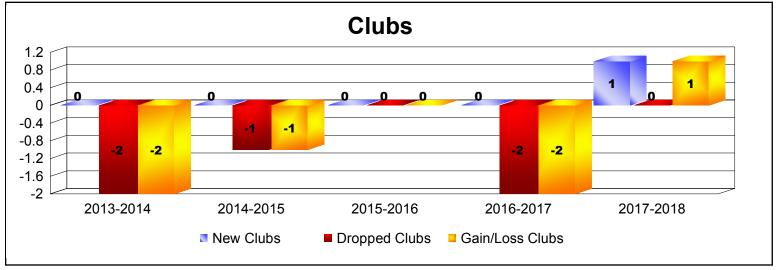
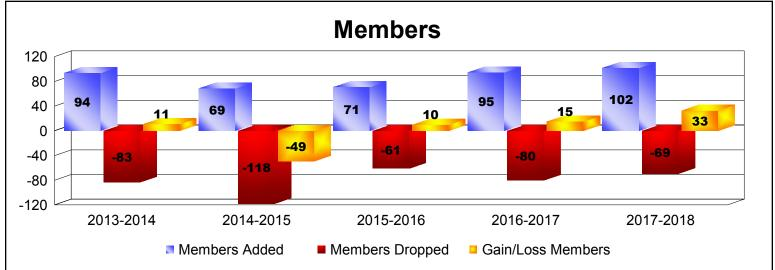
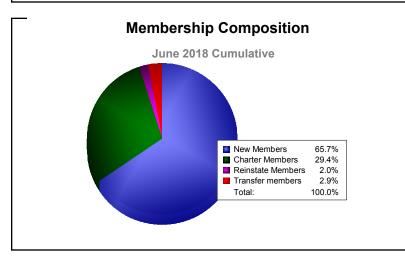
District T 3

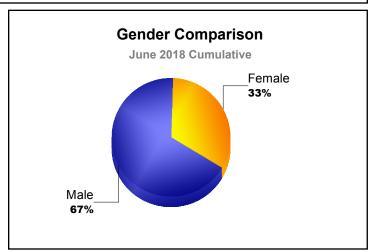
As of June 2018 Cumulative

Year	New Clubs	Dropped Clubs	Gain/ Loss Clubs	New Members	Charter Members	Reinstate Members	Transfer Members	Total Member Added	Total Members Dropped	Gain/ Loss Members
2013-2014	0	-2	-2	89	1	1	3	94	-83	11
2014-2015	0	-1	-1	52	2	5	10	69	-118	-49
2015-2016	0	0	0	70	0	0	1	71	-61	10
2016-2017	0	-2	-2	82	2	0	11	95	-80	15
2017-2018	1	0	1	67	30	2	3	102	-69	33
Average	0	-1	-1	72	7	2	6	86	-82	4









MBR0065 Page 1 of 1 8/27/2018 9:27:53AM